

# scalasca 🗖

# Scalable performance analysis of large-scale parallel applications

Brian Wylie & Markus Geimer
Jülich Supercomputing Centre
scalasca@fz-juelich.de
September 2011



















#### Performance analysis, tools & techniques



#### Profile analysis

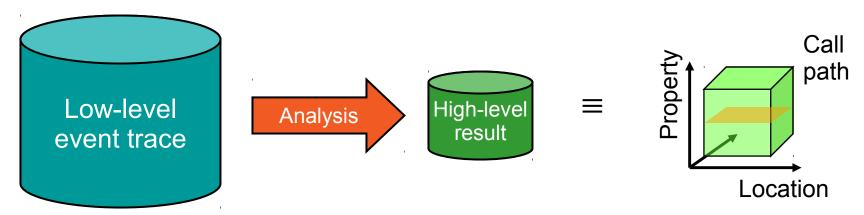
- Summary of aggregated metrics
  - per function/callpath and/or per process/thread
- Most tools (can) generate and/or present such profiles
  - ▶ but they do so in *very* different ways, often from event traces!
- e.g., gprof, mpiP, ompP, *Scalasca*, TAU, Vampir, ...
- Time-line analysis
  - Visual representation of the space/time sequence of events
  - Requires an execution trace
  - e.g., Vampir, Paraver, JumpShot, Intel TAC, Sun Studio, ...
- Pattern analysis
  - Search for event sequences characteristic of inefficiencies
  - Can be done manually, e.g., via visual time-line analysis
  - or automatically, e.g., KOJAK, *Scalasca*, Periscope, ...

#### **Automatic trace analysis**



#### Idea

- Automatic search for patterns of inefficient behaviour
- Classification of behaviour & quantification of significance



- Guaranteed to cover the entire event trace
- Quicker than manual/visual trace analysis
- Parallel replay analysis exploits memory & processors to deliver scalability

#### The Scalasca project



- Overview
  - Helmholtz Initiative & Networking Fund project started in 2006
  - Headed by Bernd Mohr (JSC) & Felix Wolf (GRS)
  - Follow-up to pioneering KOJAK project (started 1998)
    - Automatic pattern-based trace analysis
- Objective
  - Development of a **scalable** performance analysis toolset
  - Specifically targeting large-scale parallel applications
    - such as those running on BlueGene/P or Cray XT with 10,000s to 100,000s of processes
- Latest release March 2011: Scalasca v1.3.3
  - Download from www.scalasca.org
  - Available on POINT/VI-HPS Parallel Productivity Tools DVD

#### Scalasca features



- Open source, New BSD license
- Portable
  - IBM BlueGene, IBM SP & blade clusters, Cray XT, NEC SX, SGI Altix, SiCortex, Solaris & Linux clusters, ...
- Supports parallel programming paradigms & languages
  - MPI, OpenMP & hybrid OpenMP/MPI
  - Fortran, C, C++
- Integrated instrumentation, measurement & analysis toolset
  - Automatic and/or manual customizable instrumentation
  - Runtime summarization (aka profiling)
  - Automatic event trace analysis
  - Analysis report exploration & manipulation

#### **Scalasca support & limitations**



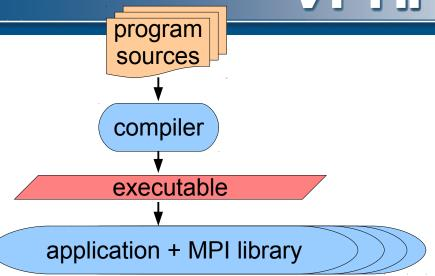
- MPI 2.2 apart from dynamic process creation
  - C++ interface deprecated with MPI 2.2
- OpenMP 2.5 apart from nested thread teams
  - partial support for dynamically-sized/conditional thread teams\*
  - no support for OpenMP used in macros or included files
- Hybrid OpenMP+MPI
  - partial support for non-uniform thread teams\*
  - no support for MPI\_THREAD\_MULTIPLE

- \* Summary & trace measurements are possible, and traces may be analyzed with Vampir or other trace visualizers
  - automatic trace analysis currently not supported

#### Generic MPI application build & run



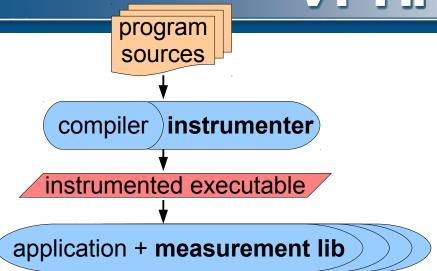
- Application code compiled & linked into executable using MPICC/CXX/FC
- Launched with MPIEXEC
- Application processes interact via MPI library



#### **Application instrumentation**



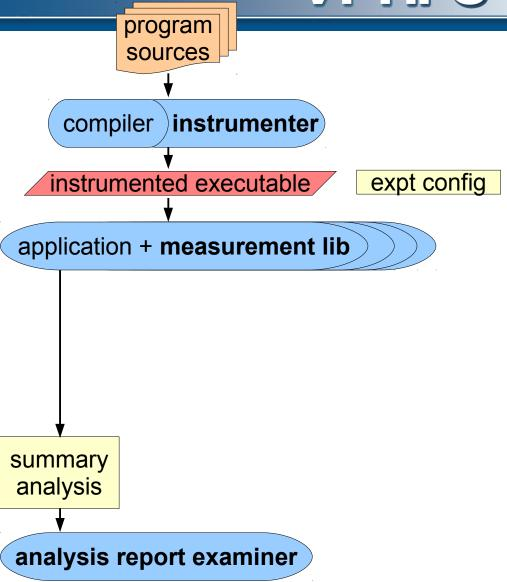
- Automatic/manual code instrumenter
- Program sources processed to add instrumentation and measurement library into application executable
- Exploits MPI standard profiling interface (PMPI) to acquire MPI events



#### **Measurement runtime summarization**



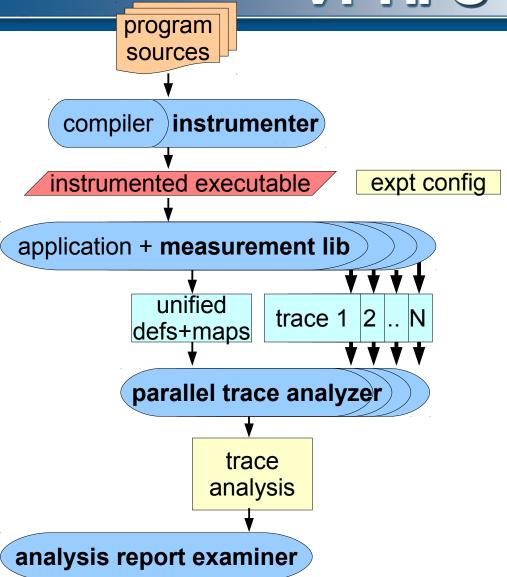
- Measurement library manages threads
   & events produced by instrumentation
- Measurements summarized by thread & call-path during execution
- Analysis report unified & collated at finalization
- Presentation of summary analysis



#### Measurement event tracing & analysis



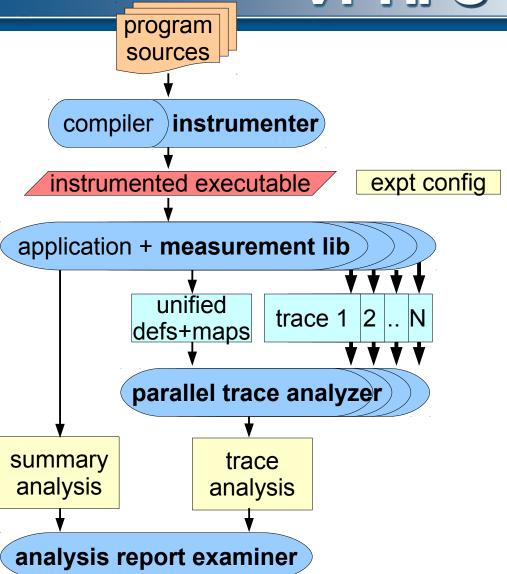
- During measurement time-stamped events buffered for each thread
- Flushed to files along with unified definitions
   & maps at finalization
- Follow-up analysis replays events and produces extended analysis report
- Presentation of analysis report



#### Generic parallel tools architecture



- Automatic/manual code instrumenter
- Measurement library for runtime summary & event tracing
- Parallel (and/or serial) event trace analysis when desired
- Analysis report
   examiner for
   interactive exploration
   of measured execution
   performance properties



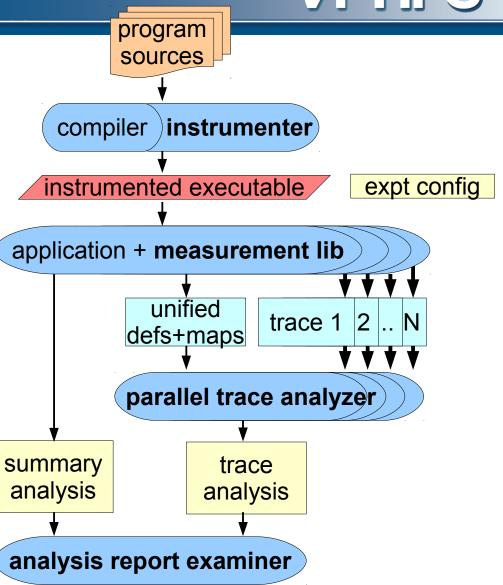
#### Scalasca toolset components



Scalasca instrumenterSKIN

 Scalasca measurement collector & analyzer
 SCAN

Scalasca analysis report examiner= SQUARE





- One command for everything
  - % scalasca
    - Scalasca 1.3

Toolset for scalable performance analysis of large-scale apps usage: scalasca [-v][-n] {action}

- 1. prepare application objects and executable for measurement: scalasca *-instrument* <compile-or-link-command> # *skin*
- 2. run application under control of measurement system: scalasca -analyze <application-launch-command> # scan
- 3. post-process & explore measurement analysis report: scalasca *-examine* <experiment-archive|report> # *square*

[-h] show quick reference guide (only)



- Measurement & analysis runtime system
  - Manages runtime configuration and parallel execution
  - Configuration specified via EPIK.CONF file or environment
    - ▶ epik conf reports current measurement configuration
  - Creates experiment archive (directory): epik\_<title>
  - Optional runtime summarization report
  - Optional event trace generation (for later analysis)
  - Optional filtering of (compiler instrumentation) events
  - Optional incorporation of HWC measurements with events
    - ▶ via PAPI library, using PAPI preset or native counter names
- Experiment archive directory
  - Contains (single) measurement & associated files (e.g., logs)
  - Contains (subsequent) analysis reports



- Automatic instrumentation of OpenMP & POMP directives via source pre-processor
  - Parallel regions, worksharing, synchronization
  - Currently limited to OpenMP 2.5
    - ► No special handling of guards, dynamic or nested thread teams
    - Support for OpenMP 3.0 tasks currently in development
  - Configurable to disable instrumentation of locks, etc.
  - Typically invoked internally by instrumentation tools
- Used by Scalasca/Kojak, ompP, TAU, VampirTrace, etc.
  - Provided with Scalasca, but also available separately
    - ► OPARI 1.1 (October 2001)
    - ► OPARI 2.0 (July 2011)

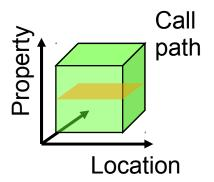


- Parallel program analysis report exploration tools
  - Libraries for XML report reading & writing
  - Algebra utilities for report processing
  - GUI for interactive analysis exploration
    - requires Qt4 or wxGTK widgets library
    - ► can be installed independently of Scalasca instrumenter and measurement collector/analyzer, e.g., on laptop or desktop
- Used by Scalasca/Kojak, Marmot, ompP, PerfSuite, etc.
  - Analysis reports can also be viewed/stored/analyzed with TAU Paraprof & PerfExplorer
  - Provided with Scalasca, but also available separately
    - ► CUBE 3.3.2 (March 2011)

## **Analysis presentation and exploration**



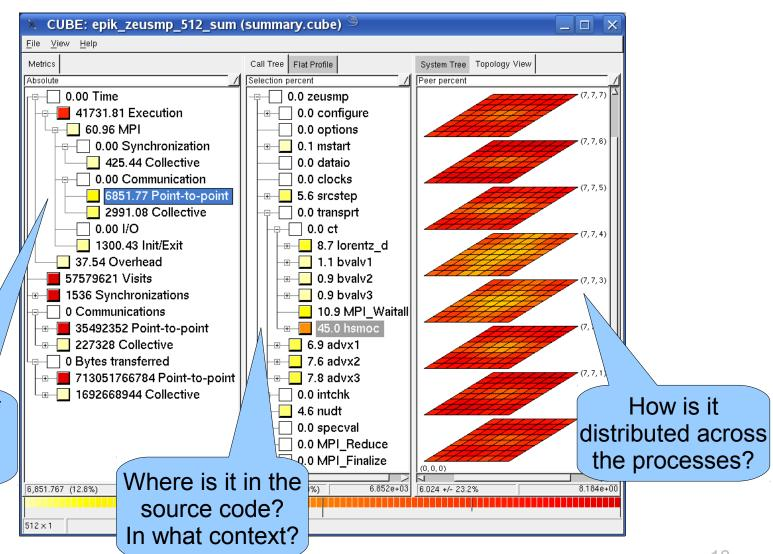
- Representation of values (severity matrix) on three hierarchical axes
  - Performance property (metric)
  - Call-tree path (program location)
  - System location (process/thread)



- Three coupled tree browsers
- CUBE3 displays severities
  - As value: for precise comparison
  - As colour: for easy identification of hotspots
  - Inclusive value when closed & exclusive value when expanded
  - Customizable via display mode

## Scalasca analysis report explorer (summary)

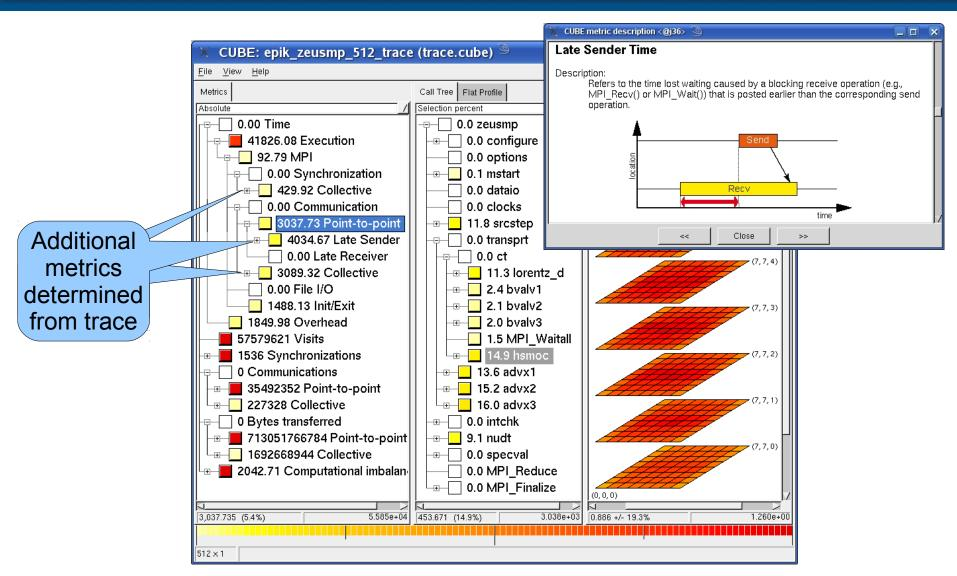




What kind of performance problem?

#### Scalasca analysis report explorer (trace)





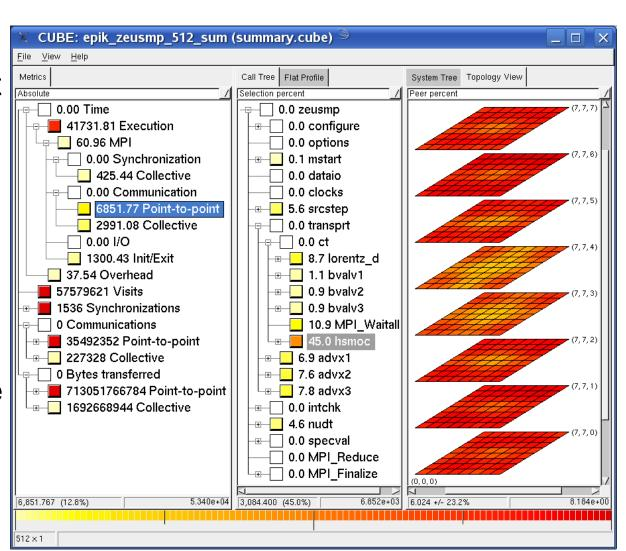
### ZeusMP2/JUMP case study



- Computational astrophysics
  - (magneto-)hydrodynamic simulations on 1-, 2- & 3-D grids
  - part of SPEC MPI2007 1.0 benchmark suite (132.zeusmp2)
  - developed by UCSD/LLNL
  - >44,000 lines Fortran90 (in 106 source modules)
  - provided configuration scales to 512 MPI processes
- Run with 512 processes on JUMP
  - IBM p690+ eServer cluster with HPS at JSC
- Scalasca summary and trace measurements
  - ~5% measurement dilation (full instrumentation, no filtering)
  - 2GB trace analysis in 19 seconds
  - application's 8x8x8 grid topology automatically captured from MPI Cartesian

# Scalasca summary analysis: zeusmp2 on JUMP VI-HPS

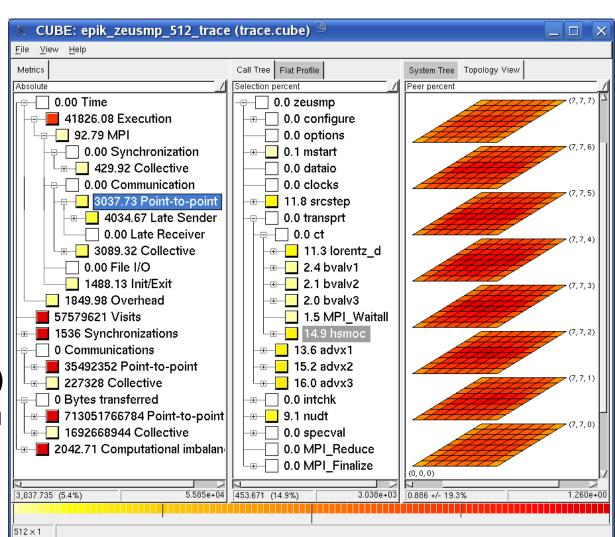
- 12.8% of time spent in MPI point-to-point communication
- 45.0% of which is on program callpath transprt/ct/hsmoc
- With 23.2% std dev over 512 processes
- Lowest values in 3<sup>rd</sup> and 4<sup>th</sup> planes of the Cartesian grid



#### Scalasca trace analysis: zeusmp2 on JUMP



- MPI point-to-point communication time separated into transport and Late Sender fractions
- Late Sender situations dominate (57%)
- Distribution of transport time (43%) indicates congestion in interior of grid



#### **Scalasca 1.3 functionality**



- Automatic function instrumentation (and filtering)
  - CCE, GCC, IBM, Intel, PathScale & PGI compilers
  - optional PDToolkit selective instrumentation (when available)
     and manual instrumentation macros/pragmas/directives
- MPI measurement & analyses
  - scalable runtime summarization & event tracing
  - only requires application executable re-linking
  - P2P, collective, RMA & File I/O operation analyses
- OpenMP measurement & analysis
  - requires (automatic) application source instrumentation
  - thread management, synchronization & idleness analyses
- Hybrid OpenMP/MPI measurement & analysis
  - combined requirements/capabilities
  - parallel trace analysis requires uniform thread teams

## Scalasca 1.3 added functionality



- Improved configure/installation
- Support for using PDToolkit to instrument sources
  - selective instrumentation of source files and routines
- Consistent instrumentation selection
  - automatic (compiler/pdt) and/or manual (pomp/user)
- Measurement configuration of MPI event wrappers
  - specify desired categories of events, e.g., P2P, COLL, RMA
- MPI RMA (one-sided communication) analysis
- Improved OpenMP (and hybrid) measurement & analysis
  - specify desired number of threads: ESD\_MAX\_THREADS
  - consistent automatic analyses of traces
- Improved documentation of analysis reports

#### Scalasca interoperability



- Instrumentation
  - Separate OpenMP instrumenter (OPARI) distribution
  - Scalasca source instrumentation via TAU/PDToolkit
  - Adapter for VT manual instrumentation macros
  - TAU instrumentation with Scalasca measurement libraries
- Trace utilities
  - Trace conversion utilities for VT/OTF, Paraver, JumpShot
  - Vampir visualization of Scalasca traces (without conversion)
- Analysis report utilities
  - Separate report generation/manipulation library and GUI (CUBE3) distribution
  - Alternative presentation with TAU Paraprof/PerfExplorer
- Part of Uniform Integrated Tool Environment (UNITE)